Meeting Date: 4/12/2018

I. REPORTS

a. SEMSC Medical Director's Report (verbal update, no action)

Copies of policies enacted since the last Board Meeting are attached for reference, as requested by the SEMSC Board.

Solano EMS policies and protocols are available on the internet at http://www.co.solano.ca.us/depts/ems/

Policy/Protocol Updates

ALS Protocols

- **B-1** Behavioral Emergencies
- C-1 Shock
- C-5 Wide Complex Tachycardia
- C-6 Bradycardia
- C-8 Narrow Complex Tachycardia
- C-10 Chest Pain ACS
- C-14 STEMI
- E-4 Burns
- M-1 Abdominal Pain
- M-5 Allergic Reaction/Anaphylaxis
- P-7 Pediatric Allergic Reaction/Anaphylaxis General Trauma
- T-5 Abdominal Trauma
- T-6 and T-6-A and B Extremity Trauma
- S-12 IN Medication Administration

BLS Protocols

m-5 Allergic Reaction/Anaphylaxis

n-1 ALOC (BLS n-2 merged into new BLS n-1)

Behavioral B-1 Behavioral Emergencies in Adults

PRIORITIES

SCENE SAFETY: Above all protect yourself and others.

Airway/Breathing/Circulation

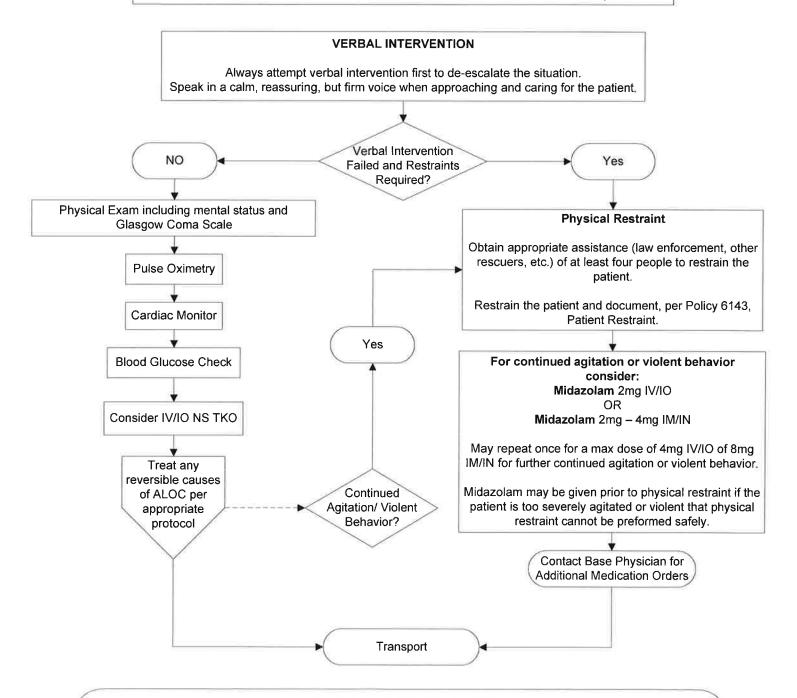
Identify and correct treatable causes for behavior

Document all physical/psychological findings

Early transport

Early notification of receiving hospital

One rescuer must assume control of the scene to minimize confusion on direction of patient care, If the patient refuses care and transport, obtain a 5150 hold from law enforcement if possible.



DISRUPTED COMMUNICATIONS

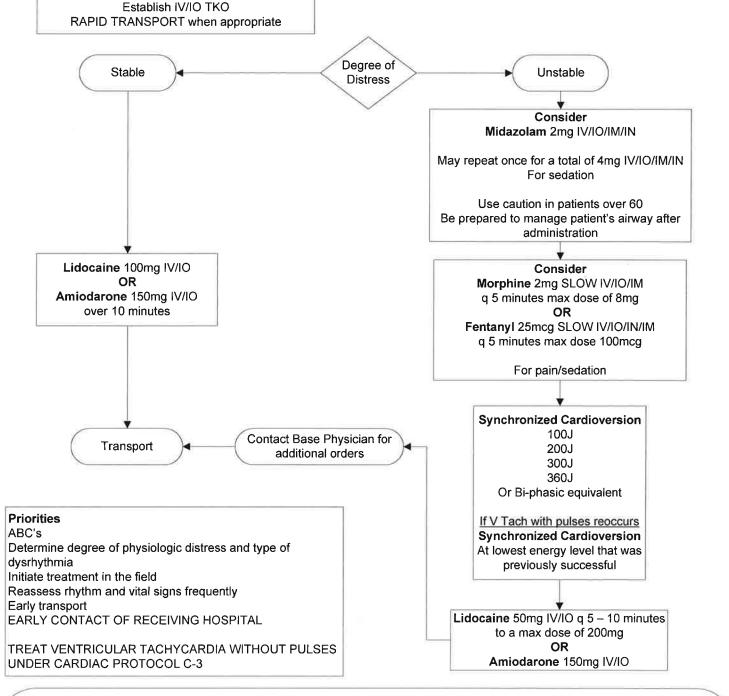
In the event of a "disrupted communications" situation, Solano County Paramedics may utilize all portions of this treatment protocol without Base Hospital Contact as needed to stabilize an immediate patient.

Cardiac Emergencies C-5 Wide Complex Tachycardia

Stabilize Airway
Oxygen – Titrate SpO2 >95%
Be prepared to support ventilations with proper airway adjuncts
Cardiac Monitor
Consider 12 Lead EKG after initial patient treatment

Stable: Normal skin signs, vital signs, mentation, and has pulses

Unstable: Hemodynamically unstable (SBP <90)
AND, diaphoresis, CP, cap refill >2 sec, cyanosis, ALOC, SOB



DISRUPTED COMMUNICATIONS

In the event of a "disrupted communications" situation where a base hospital physician CANNOT be contacted for orders, Solano County

Paramedics MAY NOT utilize the portions of this protocol requiring base physician orders AND must transport to the closest receiving facility

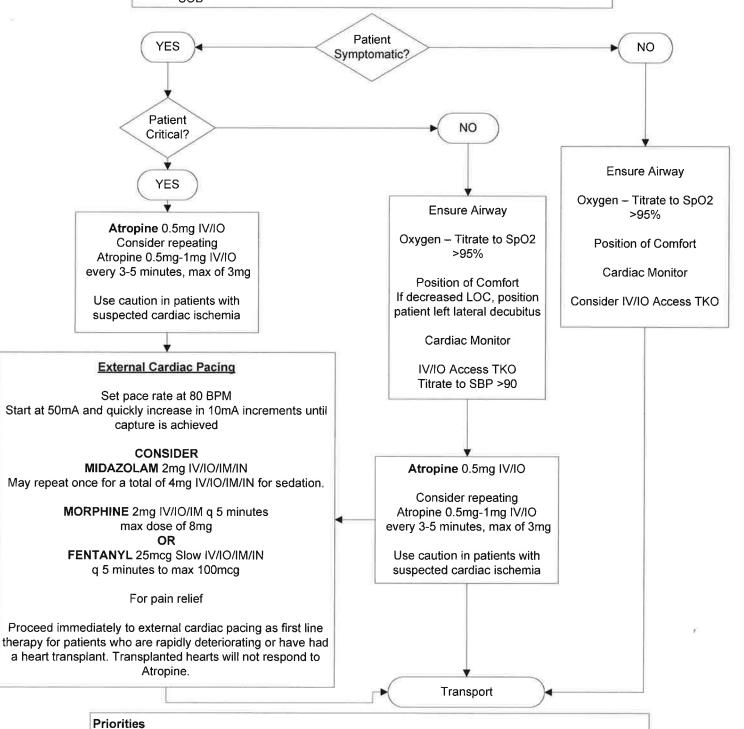
ABC's

Determine degree of physiologic distress

Initiate treatment in the field

Cardiac Emergencies C-6 Bradycardia

Asymptomatic: HR <60 BPM with no other symptoms
Symptomatic: HR <60 AND diaphoresis, CP, cap refill >2 sec, cyanosis, ALOC, SOB
Critical: HR <60 AND SBP <90 AND diaphoresis, CP, cap refill >2 sec, cyanosis, ALOC,



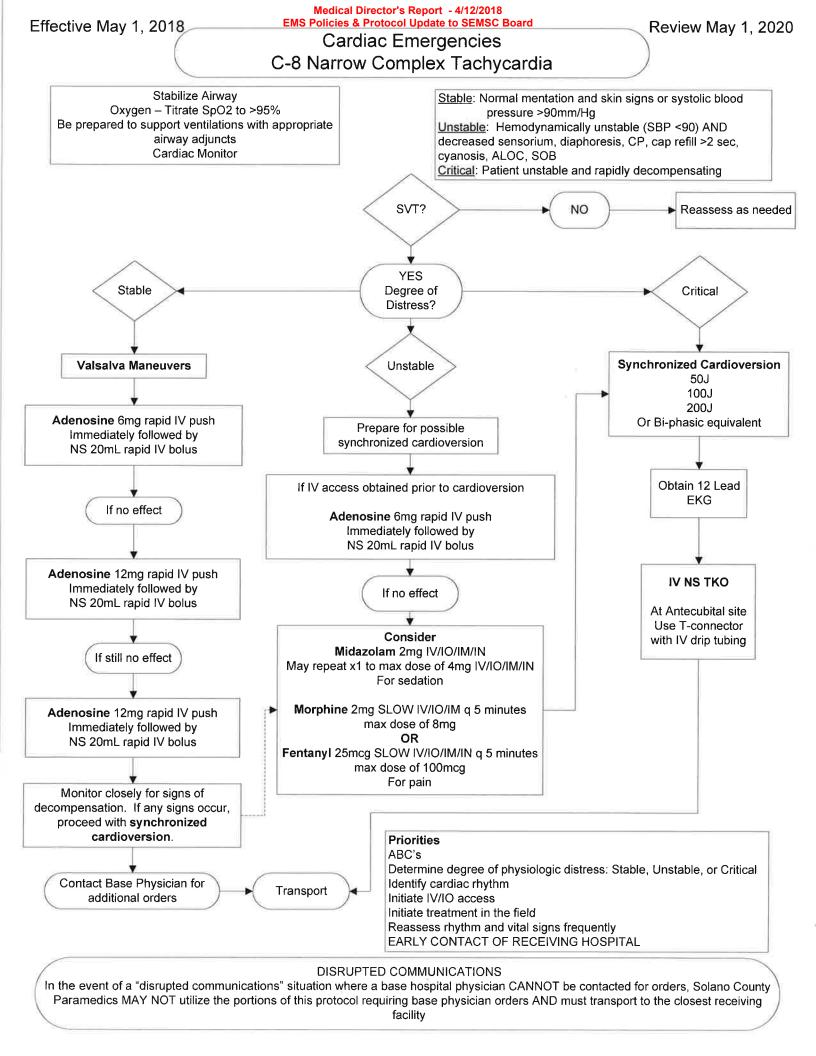
DISRUPTED COMMUNICATIONS

Early Transport

Reassess rhythm and vital signs frequently

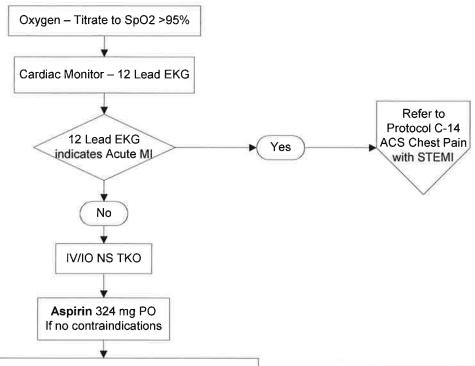
EARLY CONTACT OF RECEIVING HOSPITAL

In the event of a "disrupted communications" situation where a base hospital physician CANNOT be contacted for orders, Solano County Paramedics MAY NOT utilize the portions of this protocol requiring base physician orders AND must transport to the closest receiving facility



Cardiac Emergencies C-10 Chest Pain likely Acute Coronary Syndrome (ACS) (Cardiac in Nature)

Priorities Airway/Breathing/Circulation Determine degree of physiologic distress Obtain PQRST and attempt to ascertain cardiac origin Reassess vital signs frequently Early contact of receiving hospital



Nitroglycerin (NTG) 0.4 mg SL spray or tablet If no pain relief and SBP >100, repeat q 5 minutes

If SBP drops below 100 at anytime, DO NOT give NTG.

Caution

Do not give NTG to patients that have taken PDE-5 inhibitors (Avanafil, Sildenafil, Tadalafil, Vardenafil, or equivalent) within the last 48 hours.

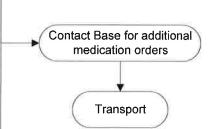
Morphine Sulfate 2 mg SLOW IV/IO/IM q 5 minutes max dose of 8mg to relieve chest pain

OR

Fentanyl 25 mcg SLOW IV/IO/IM/IN q 5 minutes to max dose of 100 mcg to relieve chest pain

Maintain SBP >100.

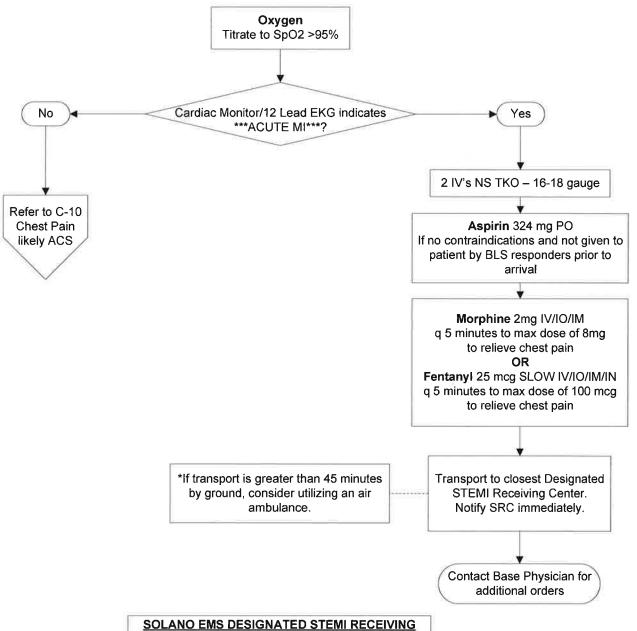
Recheck vital signs and document before each dose of Morphine or Fentanyl. If SBP drops below 100 at anytime, DO NOT give Morphine or Fentanyl.



DISRUPTED COMMUNICATIONS

In the event of a "disrupted communications" situation where a base hospital physician cannot be contacted for orders, Solano County Paramedics MAY utilize all portions of this protocol without base hospital contact as is needed to stabilize an immediate patient.

Cardiac Emergencies C-14 Acute Coronary Syndrome (ACS) Chest Pain with ST Segment Elevation Myocardial Infarction (STEMI)



SOLANO EMS DESIGNATED STEMI RECEIVING CENTERS:

- NorthBay Medical Center, Fairfield
- Kaiser Permanente Hospital, Vallejo
- John Muir Medical Center, Concord
- UC Davis Medical Center, Sacramento

Based upon the individual patient's location and possible transport times the paramedic should choose the closest Solano County Designated STEMI Receiving Center and mode of transport. (Air transport may be appropriate for certain locations.)

DISRUPTED COMMUNICATIONS

In the event of a "disrupted communications" situation where a base hospital physician CANNOT be contacted for orders, Solano County

Paramedics may not utilize the portions of this protocol requiring base physician orders AND must transport to the closest receiving facility.

Environmental Emergencies E-4 Burns

Priorities

ABC's

Assume airway/respiratory involvement in chemical burns and fires in closed spaces

Move patient to a safe area Stop the burning process

Search for associated injuries

Early Transport

EARLY CONTACT OF RECEIVING HOSPITAL

TRANSPORT TO LOCAL EMERGENCY FACILITY

Treatment Guidelines

- 1. Stop the burning process. Use cool dressings only long enough to stop the burning proces.
- 2. Remove contact with burning agent unless it is an adherent substance (example: tar). DO NOT remove adherent materials.
- Remove restrictive clothing and jewelry.
- 4. Brush off chemical powders and flush copiously with cool water
- 5. Cover the burned area with clean dressings or sheets.
- 6. DO NOT break blisters.

Stabilize airway

Oxygen – Titrate to SpO2 >95%
Be prepared to support ventilations with appropriate adjuncts

Cardiac Monitor

IV/IO Access

Preferably on an unburned extremity

NS fluid challenge 500mL for <20% TBSA burned 1000mL for >20% TBSA burned

Repeat vital signs and continue NS boluses until SBP is >100

If pt has hx of heart failure or other signs of volume overload start NS fluid challenge at 250mL for <20% TBSA burned and 500mL for >20% TBSA burned.

For pain relief in the absence of hypotension or altered level of consciousness

Morphine 4mg SLOW IV/IO/IM q 5 minutes to max dose of 16mg

OR

Fentanyl 50mcg SLOW IV/IO/IM/IN q 5 minutes to max dose of 200mcg

Titrate Morphine and Fentanyl to pain relief and SBP >100

Contact Base Physician for additional orders

Transport

DISRUPTED COMMUNICATIONS

In the event of a "disrupted communications" situation where a base hospital physician CANNOT be contacted for orders, Solano County Paramedics MAY NOT utilize the portions of this protocol requiring base physician orders AND must transport to the closest receiving facility

Medical Emergencies M-1 Abdominal Pain

Priorities

Airway/Breathing/Circulation

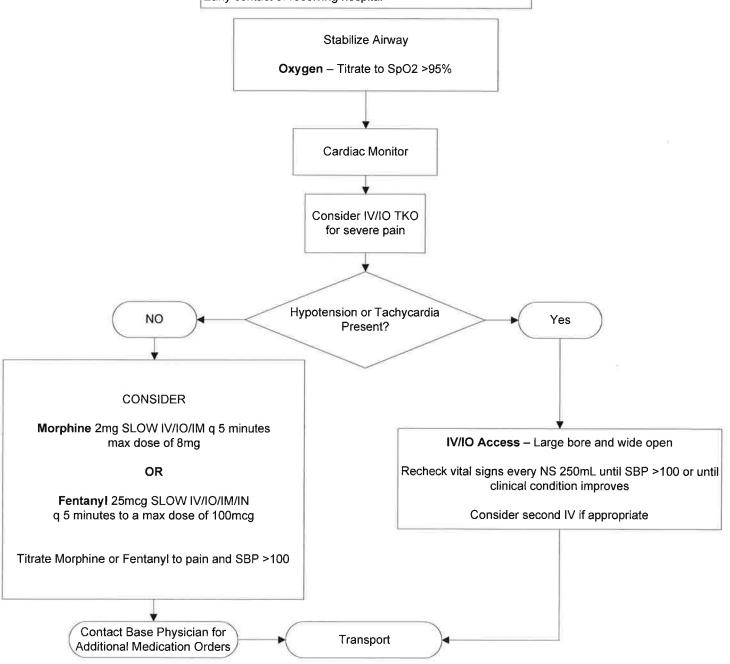
Identify signs of shock

Treat cardiac dysrhythmias according to the appropriate protocol

Keep patient NPO

Early Transport

Early contact of receiving hospital



DISRUPTED COMMUNICATIONS

In the event of a "disrupted communications" situation where a base hospital physician CANNOT be contacted for orders, Solano County Paramedics MAY NOT utilize the portions of this protocol requiring base physician orders AND must transport to the closest receiving facility.

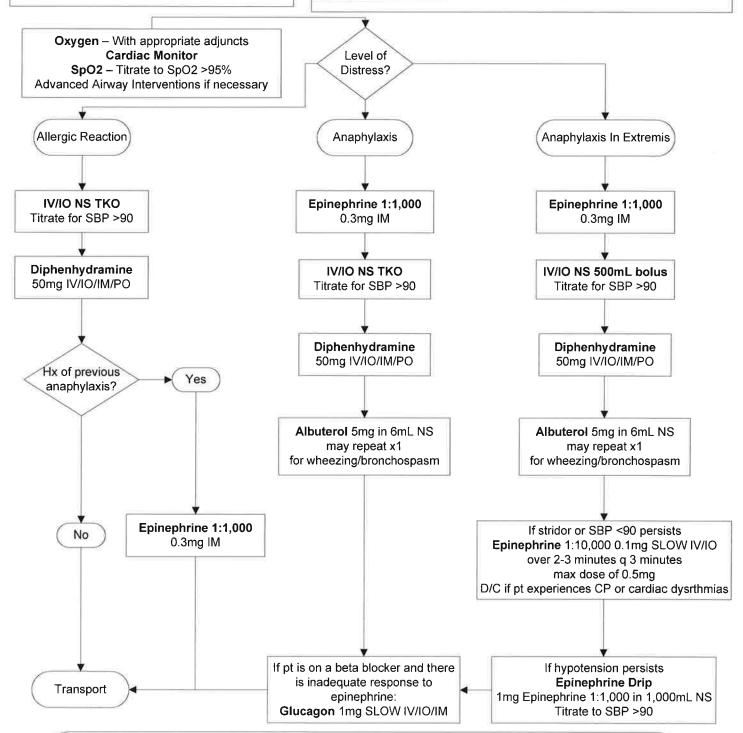
Medical Emergencies M-5 Allergic Reaction/Anaphylaxis

<u>Priorities</u>

Airway – stabilize using the appropriate adjuncts Be prepared for advanced airway interventions Remove antigen source if possible Identify level of severity of the reaction Early transport

Levels of severity

Allergic Reaction: Acute onset cutaneous reactions, e.g. hives, pruritus, flushing, rash, or angioedema NOT involving the airway Anaphylaxis: One or more of the following symptoms: stridor, wheezing, hoarseness, edema involving the airway, hypotension Anaphylaxis In Extremis: SBP <90, airway compromise, ALOC



DISRUPTED COMMUNICATIONS

In the event of a "disrupted communications" situation, Solano County Paramedics may utilize all portions of this treatment protocol without Base Hospital Contact as needed to stabilize an immediate patient.

Trauma Emergencies General Treatment

Priorities

ABC's

Spinal Motion Restriction as determined by Policy 6611; may require careful advanced airway management Minimize scene time

SEE TRAUMA TRIAGE ALGORITHM FOR TRAUMA CENTER DESTINATION

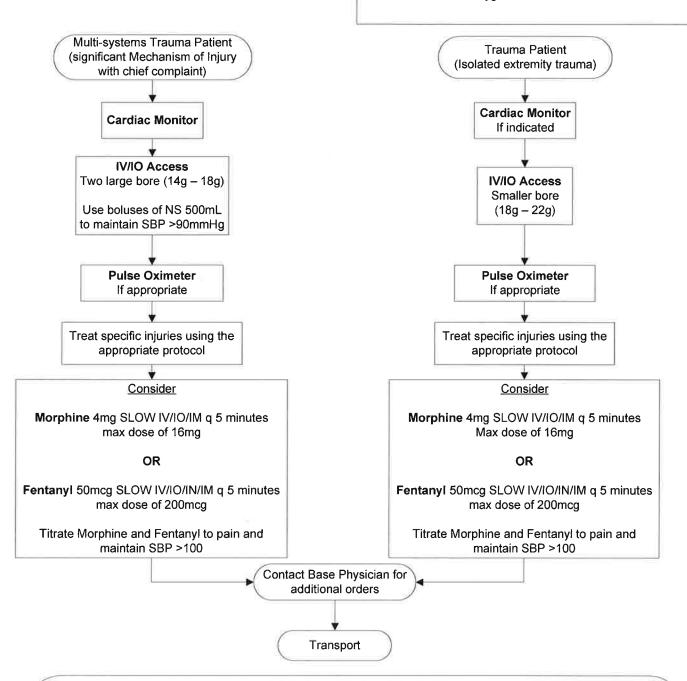
EARLY CONTACT OF RECEIVING HOSPITAL

Initial Care

Stabilize Airway – Airway management with the simplest effective method

Spinal Motion Restriction as determined by Policy 6611; may require careful advanced airway management

Oxygen - If indicated



DISRUPTED COMMUNICATIONS

In the event of a "disrupted communications" situation where a base hospital physician cannot be contacted for orders, Solano County Paramedics MAY utilize all portions of this protocol without base hospital contact as is needed to stabilize an immediate patient.

Trauma Emergencies T-5 and T-6 Specific Treatments

T-5 ABDOMINAL TRAUMA

IMPALED OBJECT

Effective May 1, 2018

- Attempt to stabilize the object
- If object interferes with CPR, consult Base Hospital

EVISCERATING TRAUMA

- Cover eviscerated organs with sterile, saline-soaked gauze
- DO NOT replace organs in the abdominal cavity

GENITAL INJURY

- Cover genitals with sterile, salinesoaked gauze
- Treat amputated parts per extremity amputations
- Apply direct pressure as needed to control active bleeding

T-6 Extremity Trauma/Amputation

Return extremity to anatomic position, if possible and resistance/pain allows.

If extremity is dislocated, splint in position found.

Control bleeding with direct pressure.

If bleeding cannot be controlled by direct pressure, use Protocol T-6-A: Use of Tourniquet for Hemorrhage Control.

Cover open fractures with sterile, saline-soaked gauze

If partial amputation, splint in anatomic position and elevate

COMPLETE AMPUTATION

- Place amputated part in a dry, sterile, sealed container or bag. Place container/ bag in a second container on ice if available.
- DO NOT place part directly on ice or in water.
- Elevate the involved extremity and attempt to achieve homeostasis.

For Isolated Extremity Injury (including hip and shoulder)

Morphine Sulfate 4mg SLOW IV/IO/IM q 5 minutes max dose 16mg

OR

Fentanyl 50mcg SLOW IV/IO/IN/IM q 5 minutes max dose of 200mcg

DISRUPTED COMMUNICATIONS

In the event of a "disrupted communications" situation where a base hospital physician CANNOT be contacted for orders, Solano County Paramedics MAY NOT utilize the portions of this protocol requiring base physician orders AND must transport to the closest receiving facility.

Trauma Emergencies T-6-A and T-6-B Specific Treatments

T-6-A Use of Tourniquet for Hemorrhage Control

Controlling severe bleeding can be challenging (especially in extremities). Use of a tourniquet can assist in the safe and effective care of patients with uncontrollable bleeding in the extremities when the appropriate precautions are taken.

The use for tourniquets is approved for both BLS and ALS providers.

Indications

- Amputations
- Uncontrollable bleeding
- Difficult or dangerous situation of care givers
- Mass Casualty Incidents
- Significant extremity hemorrhage in the face of any or all of the following:
 - Need for airway management
 - Need for breathing support
 - Circulatory shock
 - Significant bleeding from multiple locations
 - Need for other emergent interventions

Application of Tourniquet (See attached for photos and instructions)

- 1. Place around limb, at least 2 inches proximal to injury (NOT over a joint)
 - · Be sure pockets are empty if applying to lower extremities
- 2. Pass the band through the outside slit
- 3. Pull band tight
- 4. Twist the windlass rod until bleeding stops
- 5. Lock the rod with the clip
- 6. Secure the rod with the strap
- 7. Place identifier on the patient indicating time tourniquet was applied
- 8. A second tourniquet may be applied if bleeding continues

NOTE: The preferred tourniquet to be used is the Combat Application Tourniquet (CAT). If a tourniquet has been applied prior to arrival of EMS personnel, maintain it and do not remove it. Do not place dressing or cover over tourniquet.

DISRUPTED COMMUNICATIONS

In the event of a "disrupted communications" situation where a base hospital physician CANNOT be contacted for orders, Solano County Paramedics MAY NOT utilize the portions of this protocol requiring base physician orders AND must transport to the closest receiving facility.

Trauma Emergencies T-6-A and T-6-B Specific Treatments

T-6-B Use of Hemostatic Agents

For treating uncontrolled bleeding, severe arterial bleeding, and/or bleeding where a tourniquet is not indicated (e.g. head, trunk, neck, etc.), the use of a hemostatic agent is indicated.

The use of a hemostatic agent is optional and may be utilized by ALS AND BLS personnel.

Any agency electing to use a hemostatic agent must submit training outlines to the EMS Agency for approval.

The training shall consist of:

A training class that is not less than one (1) hour in length and shall include the following topics and skills:

- Review of basic methods of bleeding control to include but not limited to diect pressure, pressure bandages, tourniquets, and hemostatic dressings.
- Review treatment of open chest wall injuries.
- Types of hemostatic dressings.
- Importance of maintaining normal body temperature.

At the completion of training, a competency-based written and skills examination for controlling bleeding and the use of hemostatic dressings shall be completed.

The approve agents in Solano County are Celox Hemostatic Gauze, Combat Gauze, and HemCon ChitoFlex PRO Dressing.

Indications

Bleeding that is not controllable with the use of a tourniquet or by other means.

Application

- Open package and remove Hemostatic Gauze. Keep the empty package.
- Pack the hemostatic agent into the wound and use it to apply direct pressure over bleeding source. More than one hemostatic agent may be required.
- Continue to apply pressure for 3 minutes or until bleeding stops.
- Wrap and tie bandage to maintain pressure.

Product Removal

- Gently remove gauze from the wound.
- Thoroughly irrigate the wound.

Pediatric Emergencies P-7 Allergic Reaction/Anaphylaxis

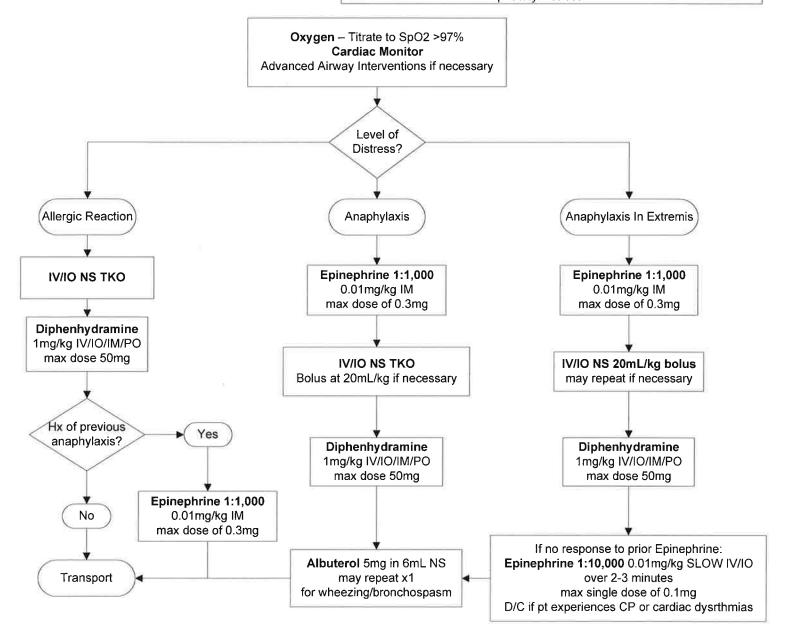
Priorities

Airway – stabilize using the appropriate adjuncts Be prepared for advanced airway interventions Remove antigen source if possible Identify level of severity of the reaction Early transport

Levels of severity

Allergic Reaction: Acute onset cutaneous reactions, e.g. hives, pruritus, flushing, rash, or angioedema NOT involving the airway Anaphylaxis: One or more of the following symptoms: stridor, wheezing, hoarseness, edema involving the airway, hypotension, tachycardia

Anaphylaxis In Extremis: age appropriate hypotension (reference Pediatric Basic Principles Attachment A), airway compromise, ALOC (agitation, restlessness, somnolence), severe respiratory distress



DISRUPTED COMMUNICATIONS

In the event of a "disrupted communications" situation, Solano County Paramedics may utilize all portions of this treatment protocol without Base Hospital Contact as needed to stabilize an immediate patient.

Special Procedures S-12 Intranasal Medication Administration

In the absence of an established IV, use of the intranasal (IN) route is a rapid alternative to administer certain approved medications. The IN route can also reduce the risk of needle sticks while still delivering effective medication levels.

The nasal cavity has a rich vasculature to provide a direct route for some medications to be absorbed across the mucous membrane. Due to this, the effectiveness of the medication is relatively comparable to IV administration.

BLS Approved Medications for IN Route

Effective July 1, 2017 Naloxone (Narcan)

ALS Approved Medications for IN Route

Fentanyl (Sublimaze) Naloxone (Narcan) Midazolam (Versed)

Refer to the specific protocols for medications dosages.

Indications

The IN route may be used as an optional medication administration route for patients without IV/IO access who require urgent medication administration. An atomization device must be used to accomplish this.

Contraindications

- Epistaxis
- Nasal Trauma
- Nasal Septal Abnormalities
- Nasal Congestion or Discharge

Precautions

- Nasal administration may not work for every patient.
- Nasal administration is less likely to be effective if the patient has been abusing inhaled vasoconstrictors; such as, but not limited to, decongestants or cocaine.

Procedure

- Determine appropriate medication dose, per protocol draw medication into a syringe using the appropriate size needle.
- 2. Purge air from syringe.
- 3. Detach needle and place the atomization device on the end of the syringe.
- 4. Depress the syringe to eliminate the dead space within the device. Refer to manufacturer's recommendation on the dead space of the device.
- 5. Gently insert the atomization device into the nare. Stop once resistance is felt.
- Administer the medication when the patient fully exhales but before inhalation.
 Administer ½ the dose in each nare. Do not exceed 1mL per nare.
- Assess the patient for effectiveness of the medication and document the findings. Consider repeating the dose, per protocol, if the medication is not effective and if protocol allows.

DISRUPTED COMMUNICATIONS

In the event of a "disrupted communications" situation, Solano County Paramedics may utilize all portions of this treatment protocol without Base Hospital Contact as needed to stabilize an immediate patient.

Medical Emergencies m-5 Allergic Reaction/Anaphylaxis

Priorities

ABCs

Respiratory Assessment Identify source of allergen Identify level of severity Ensure ALS Response

- Law Enforcement personnel must complete the initial training requirements of Solano County EMS Policy 4701 prior to administering an epinephrine auto injector. Law Enforcement personnel are ONLY authorized to use the epinephrine auto injector portion of this protocol.
- EMTs must complete the initial training requirements of Solano County EMS Policy 4701 prior to administering an epinephrine auto injector.

Levels of severity

Allergic Reaction: Acute onset cutaneous reactions, e.g. hives, pruritus, flushing, rash, or angioedema NOT involving the airway Anaphylaxis: One or more of the following symptoms: stridor, wheezing,

hoarseness, edema involving the airway, hypotension

EMT: Vital signs and pulse oximetry EMT: Oxygen – high flow

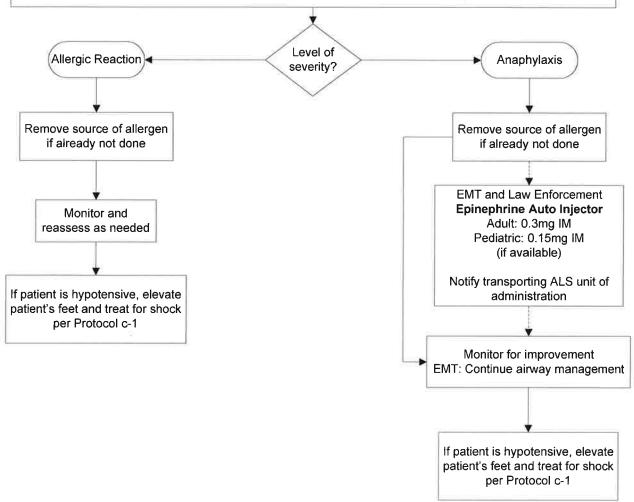
EMT: BVM if respiration are inadequate. Track with respirations

EMT: OPA/NPA to secure airway if necessary

EMT (if authorized): Perilaryngeal airway if paitent is unresponsive or not breathing

EMT and Law Enforcement: If no pulse, start CPR

EMT and Law Enforcement: Assist patient with administion of an epinephrine auto injector if the patient has one

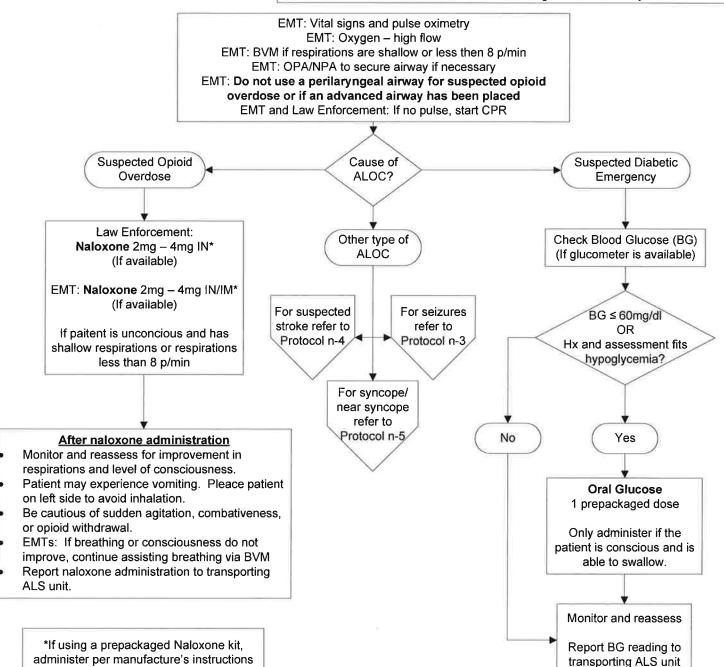


Neurological Emergencies n-1 Altered Level of Consciousness (ALOC)

Priorities

- Ensure ALS response
- Determine cause of ALOC with a through assessment
- Obtain a complete patient history
- EMTs: ABCs

- Law Enforcement personnel must complete the initial training requirements of Solano County EMS Policy 4700 prior to administering naloxone. Law Enforcement personnel are ONLY authorized to use the Suspected Opioid Overdose portion of this protocol.
- EMTs must complete the initial training requirements of Solano County EMS Policy 4700 and/or 4702 prior to administering naloxone or performing finger stick blood glucose testing.
- IN medications will be administered according to Solano County EMS Protocol S-12.



Meeting Date: 4/12/2018

I. REPORTS

- b. EMS Administrator's Report (verbal update, no action)
 - a. General Update
 - b. System Performance
 - Response time Percentages (EOA Provider)
 - Response time Percentages (PPP Providers)
 - c. System Updates
 - Trauma -Designated Facility Changes
 - ALS Master Services Agreement Request for Proposals Planning Update
 The current Master Services Agreement for ALS Ambulance services will expire
 in May 2020. A proposal to engage the services of a consultant to assist with
 development of this process is agendized for this meeting
 - d. Announcements
 - National EMS Week
 - 2018 Emergency Medical Response Summit

Meeting Date: 4/12/2018

I. REPORTS

- c. Medic Ambulance Operator Report (verbal update, no action)
 - a. Community Paramedicine Data

Meeting Date: 4/12/2018

II. REGULAR CALENDAR

a. Selection of Vice Chair for 2018

BACKGROUND:

In accordance with the SEMSC Bylaws, the SEMSC Board shall be comprised of seven members: the Solano County Administrator; one City Manager selected by the Solano County City Managers; one Fire Chief selected by the Solano-Napa Counties Fire Chiefs organization; two Medical Professional Representatives selected by the Solano County hospitals with emergency rooms; one Physicians' Forum Representative selected by the Physicians' Forum; and one Healthcare Consumer Representative selected by the other six members of the Board. Each Board Member appointment is for a term of four years, with the exception of the Chair, which is a permanent appointment. The Bylaws provide for the annual election of the Vice Chair.

As indicated above, the Board must elect a Vice Chair annually. Pursuant to Article V, Section C, of the Solano Emergency Medical Services Cooperative (SEMSC) Bylaws, "The Board, at its regular January meeting, shall elect the Vice Chair, who shall hold office for a term of one (1) year unless the Vice Chair resigns. Should the Vice Chair resign, the Board shall elect a new Vice Chair who shall hold office for the remainder of the term." Richard Watson was elected by the Board to fill the Vice Chair vacancy in 2014, and was reappointed in 2015, 2016 and 2017.

This issue was scheduled for the January 2018 SEMSC Board meeting but was tabled and rescheduled for the April meeting due to Mr. Watson's absence in the last meeting.

LEGAL REVIEW SUFFICIENCY: This item has been reviewed as to form by County Counsel.

BOARD ACTION:		
Motion:		
Ву:	2 nd :	
AYES:	NAYS:	
ABSENT	ABSTAIN	

Solano Emergency Medical Services Cooperative

Board of Directors Meeting

Meeting Date: 4/12/2018

II. REGULAR CALENDAR

b. Authorize Staff to Engage Services of a Consultant to Perform a Combined EMS System Review and Stakeholder Engagement Process Identifying the EMS System Design Attributes and Recommendations for Incorporation into the New Solano County EMS Request for Proposal (RFP) in an Amount not to Exceed \$50,000; Authorize the SEMSC Board Chair to Execute an Agreement with the Consultant

BACKGROUND:

The Exclusive Operating Area Agreement (EOA) will terminate on May 1, 2020; The planning and development for the Request for Proposals (RFP) process should begin at least one year prior to the expiration of the EOA in order to give the Board sufficient time to draft an RFP, solicit bids and award the contract. The projected timeline would likely begin in early 2019 and conclude in early 2020.

- RFP Posting January 2019
- Letters of Intent due Jan/Feb 2019
- Bidders Conference February 2019
- Bid Submissions due May 2019
- Evaluation Period end July 2019
- Bidder Interviews July 2019
- Award Announced August 2019
- Implementation May 2020

DOADD ACTION

EMS staff recommends hiring a consultant that will convene stakeholder meetings, review key aspects of the existing EMS system, gather data, clarify definitions, and provide subject matter expertise in preparation for the RFP process.

LEGAL REVIEW SUFFICIENCY: This item has been reviewed as to form by County Counsel.

BOARD ACTION.		
Motion:		
By:	2 nd :	
AYES:	NAYS:	
ABSENT	ABSTAIN	